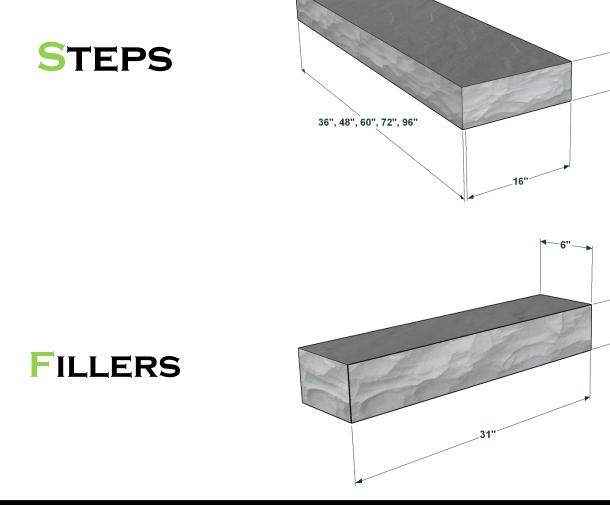


Steps and Fillers installation

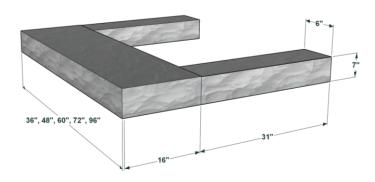
MATERIAL REQUIREMENTS





www.oakvillestone.com | 905-270-1110 960 Kamato Road, Mississauga, Ontario, Canada, L4W 2R6

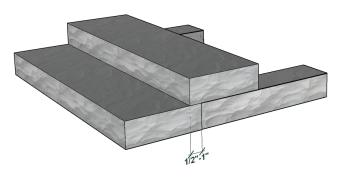




Place one step and two full fillers as shown



Place second step with an approximately ½"- 1" overlap



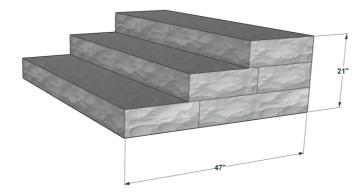


Cut one filler into two equal pieces and place it behind the second step. STEP 3

TEP

STEP 4

Place the third step with a 1/2" - 1" overlap





www.oakvillestone.com | 905-270-1110 960 Kamato Road, Mississauga, Ontario, Canada, L4W 2R6